

Printing and E-Filing Tax Forms

Available in Sage 50 Pro Accounting and Higher

Quick Reference Guide

How do I access my payroll tax forms?

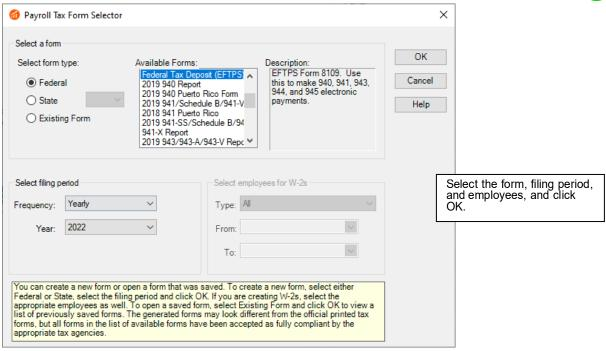
Go to the Employees & Payroll Navigation Center and select Forms. Here you can access both state and federal forms.



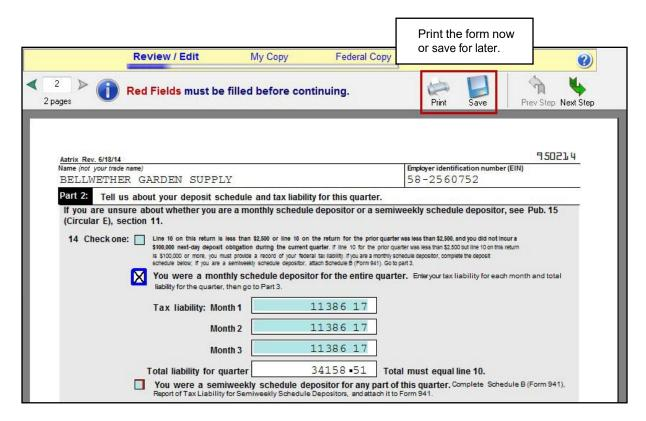
Printing and e-Filing

If you have subscribed and registered a payroll tax solution, you have access to the convenient Print-N-Sign forms (compatible with laser or inkjet printers). You can print or e-File federal and state tax forms on plain paper. You have access to over 260 state and federal forms and will receive updated tax changes throughout the year.



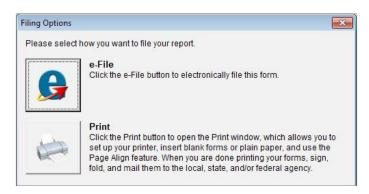


Sage 50's Print-N-Sign tax forms allow you to enter information in the proper fields. You can print most forms on plain paper.





If you prefer to electronically file your forms, click the e-File button if you have subscribed to Sage 50's e-Filing service.



Did you know?

You can view more information or subscribe to a payroll tax solution online.